
H Model Horizontal






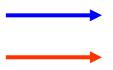
Condenser Water Inlet

Condenser Water Outlet

Any Isolating Valves, Flow Switches, Differential Pressure Switch, Flow meters etc Are On This Side of 4 Way Valve

L Model Horizontal



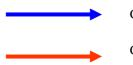


Condenser Water Inlet

Condenser Water Outlet

L Model Vertical Mount






Condenser Water Inlet

Condenser Water Outlet

H Model Vertical Mount

TYPICAL MODEL H 4 WAY VALVE INSTALLATION





Condenser Water Inlet

Condenser Water Outlet